

Jefferson RECYCLE LIST County At the curb or at the recycle station

Call 360-385-9160 or visit www.jeffersoncountysolidwaste.com

TRASH - These contaminate recyclables



& caps



plastic





mail, catalogs, newspaper, paper bags, magazines,



plastic

bags*



containers





GLASS

ANY of these will contaminate ALL the recycled glass in the bin!

Miscellaneous paper & plastic: food-contaminated paper, juice cartons, milk cartons, pet food bags, Tetra-Paks, waxed cardboard, plastic silverware, cups, lids, paper coffee cups

containers

SORT THESE RECYCLABLES

MIXED PAPER

PLASTIC & CANS





(limit of 3)



plastic tubs:

dairy, salsa, etc.





metal cans (no loose lids)

aluminum cans, clean foil & pans

UNWAXED CARDBOARD

paper boxes



Flatten Curbside service: bundle & tie

PREP FOR ALL PLASTIC, CANS & GLASS: **RINSE & EMPTY**

Prevent contamination: - no food -All items in bins must be loose - no items in plastic bags, paper bags or boxes





bottles & jugs



clear, brown, and green glass bottles & jars no blue glass, no lids; labels OK

plant pots (rigid plastic only, 12" max)

DID YOU KNOW? City residents and businesses receive curbside recycle service at no additional fee. Sign up with Olympic Disposal: 800-422-7854.

*Recycle dry, uncontaminated plastic bags at QFC, the Food Co-op, and Safeway grocery stores.

Index to Advertisers

1st Security Bank27
Ben's Heating Service, Inc27
Blue Heron Construction15
Budget Blinds27
Chimacum Corner Farmstand20
Coldwell Banker Best Homes 9
Coxen Design & Construction45
First Federal15
Frederickson Electric21
G. Little Construction9
Greenpod Development, LLC23
Habitat for Humanity23
Hadlock Building Supply48
Henery Do it Best Hardware21
Hope Roofing27
Hulbert Construction24-25
Jefferson County Homebuilders . 5

ferson County Public Works 2	Printery Communications26
ferson County PUD11	Reed Electrical20
Plumbing43	San Juan Villa Memory Care43
nn L. Scott Real Estate45	Savory Landscaping43
Richert Construction13	Secret Gardens11
Crorie Carpet One21	Shold Landscape Products
ler and Ashmore43	& Garden Center42
ving Earth13	Sofie's Cleaning43
zelle Maness44	Strait Floors44
mpic Equipment Rentals46	studioSTL17
mpic Steel & Shelters45	Sunshine Propane47
ific Inspection Services45	Sustainable Garden Design46
ninsula Credit Union17	Temple Fire17
ninsula Floors	Terrapin Architecture46
Furnishings17	Terry's Lock & Safe20
ninsula Paint Company7	The Gree Builder NW21
nney Creek20	Wildflower Lanscaping3
wer Trip Energy42	

A CONTRACTOR	iciiciin			
	3. 3.			
	14	620		B 1
The second second				
			200	

On the cover

This property located at 860 Hudson Place, Port Townsend is available for purchase through John L. Scott. Photo courtesy of Kelvin Hughes Productions



PUBLISHED BY THE PORT TOWNSEND LEADER, LLC An independent company

226 Adams St., Port Townsend WA 98368 Phone: (360) 385-2900 Fax: (360) 385-3422

Email contact: (First initial, last name)@ptleader.com

Brian McLean editor@ptleader.com Kirk Boxleitner Lily Haight Chris McDaniel Scott McMahon

Lloyd Mullen

Kelli Ameling

Marketing: Andi Pistav Margo Schafer **General Manager:** Theresa Eskridge

Front Office: Micah Harding, manager legals@ntleader.com Jessica Hackett classifieds@ptleader.com

Circulation: Stormy Yarbrough, Bill Grindall, Dale Butts

Linda Hanlon Rainier Powers

Betty Grewel

Subscriptions: Print edition and full website edition: \$52 per year subscriptions@ptleader.com in county; \$66 per year out of county.

> Fine print: Copyright © 2019; written permission required for reprint reuse. The Leader is not responsible for advertising errors or omissions, or views expressed by advertisers. Published Wednesdays. Periodical postage paid at Port Townsend and other offices.

Postmaster: Send corrections to the Leader at the above address. Qualified as a legal newspaper under Washington law (USPS #438-920). Proud to be the official newspaper for Jefferson County, Port Townsend and all other local government jurisdictions.

News deadlines: Arts, community calendar, 1 p.m. Wednesday. Press releases, letters to the editor, 10 a.m. Friday. Advertising deadlines: Entertainment, Noon Friday. Display, Noon Monday



olbrook of Anchors Aweigh, a professional home organizer, helps a Home Show attendee last year. *Courtesy photo*

Home Show to draw more than 50 vendors

Brian Mcl ean editor@ptleader.com

More than 50 vendors with expertise in areas ranging from landscaping to remodeling to energy efficiency will attend the Jefferson County Home Show. The free event will be held from 9 a.m. to 4 p.m. March 2 at Blue Heron Middle School, 3939 San Juan Ave. in Port Townsend.

"Your home is your No. 1 biggest investment," said Lizanne Coker, the executive director of the Jefferson County Home Builders Association. "The biggest thing is actually making sure you are maintaining your home.'

Clinics and presentations, including a moderated discussion centered on the county's housing outlook, are scheduled throughout the day. In addition, attendees will be able to visit booths inside the school commons and outside the building, where electric cars will be on display and available for test drives.

"We try to cover all aspects of redoing your home," Coker

More than 600 people

Scheduled presentations

9 a.m. - Francesco Tortorici, "Composting 101 with biochar" clinic. Methods of small- and large-scale compost production will be shown. Discussion will cover various composting systems, including materials, bins, processes, etc.

10 a.m. — Hans Frederickson of Frederickson Electric, "Smart Energy Solutions" presentation. How much do you pay for heating, hot water, refrigeration, lights? Learn about how to reduce your energy consumption.

11 a.m. — Jason Temple, president of TempleFire, Inc., "Masonry Heaters" presentation. By burning wood efficiently and storing enough energy to heat throughout the day, masonry heaters are objects of art, engineering and myth. Learn how they work and why they continue to be applicable today.

12 p.m. - Mikiya Brayton of Willow Wind Farm & Gardens, "Pruning for Success" clinic. When you prune correctly, you encourage healthy growth and flowering. For most shrubs and trees, it helps to prune at the right time.

1 p.m. - Josua and Eveline Langevin of Savory Landscaping, "Edible Landscaping" presentation. Using edibles in landscape design can enhance a garden by providing a unique ornamental component with health, aesthetic and

2 p.m. – Andy Cochrane and Jen Clark of Power Trip Energy, "Solar Power 101" presentation. Learn how solar power can work in the Pacific Northwest and how your investment can help reduce your utility bills and gain you a 30

3 p.m. - "Housing on the Horizon" panel. Moderated discussion on local housing and future developments. The panel will include city and county officials, members of affordable housing groups and representatives of local development projects.

attended the event last year, and to planting a garden. Coker said it's been growing by about 15 to 20 percent each

"People know of us and know we're the first weekend in March," she said.

Coker said the event can inspire people looking to design a home or remodel a room, or simply have questions about anything from building a deck

LANDSCAPING

The Washington State University Master Gardeners will have a booth. Coker said one of their functions is to help people identify plants.

"If you have a plant question, it's better to bring a photo for them to look at," Coker said.

A pruning specialist from

Willow Wind Farm & Gardens will be on hand to discuss techniques and the best times to prune. Representatives from Hadlock Building Supply, Port Townsend Garden Center and Savory Landscaping will answer questions about which plants work in different kinds of soil.

ENERGY EFFICIENCY

Many builders now include

an electric car charger built into the home's main breaker. But there are other areas to save energy consumption, such as HVAC units, windows and insulation.

Frederickson Electric, a founding member of the Jefferson County Home Builders Association, will help answer questions about building a smart home.

Coker said vendors will cover topics such as security systems, doorbells, ringers and solar panels.

RENOVATION

Coker highlighted the products of Greenpod Development LLC, which features everything from recycled decks to recycled carpets.

Kitchen and bath designers and builders will be available to answer questions, and cabinetry designers also will attend.

In addition, Kevin Coker, Lizanne's husband, will demonstrate 3D home modeling.

"One of the fun things at the home show is seeing some of the products," Coker said. "People can see, 'What does this mean? What's the dif-

See SHOW, page 45▼

Plant Clinics! Electric Vehicles! Energy Presentations! Over 40 Booths! Raffles, information & ideas!

March 2, 9-4 pm



Blue Heron Commons, 3939 San Juan, Port Townsend



Jefferson County Home Builders Association Ruilding Services

	w.JeffCoHomeBuilders.com	1
BUILDERS & REMODELERS		
All Save Construction CM Nissen Construction & Remodeling Cray Construction Blue Heron Construction Campbell Construction G. Little Construction Habitat For Humanity Hope Roofing & Construction, Inc. Hulbert Custom Construction JDG Construction Inc. L.D. Richert Custom Homes Nieman Construction NW R.H. Mittet, Custom Remodeling Wallyworks Enterprises Ltd Westharbor Homes	340 Cherry St., Chimacum 735 Tyler St., PT 260 Kala Point Rd. #201, PT PO Box 718, PT 120 Curtis St., PH 1210 W Sims Way, PT PO BOX 658, PT 105 Louisa St., PT PO Box 2107, PT PO Box 2073, PT 2409 Sims Way, PT Po Box 846, Quilcene 123 Ponderosa Place, Nordland 635 Sand Rd., PT 1037 Lawrence St, PT 70 Breaker Ln., Port Ludlow	(360) 732-0477 (360)-531-3169 (360) 379-4885 (360) 385-4335 (360) 385-1655 (360) 385-1020 (360) 379-2827 (360) 385-5653 (360) 379-0258 (360) 385-3287 (360) 379-5222 (360) 434-0717 (360) 379-1352 (360) 643-0333 (360) 385-2771 (360) 437-8242
DESIGN/BUILD FIRMS		
Greenpod Development,LLC Lexar Homes Olympic Ridge, Inc. The Green Builder NW, Inc.	606 Roosevelt St., PT 92 Kala Square Pl., PT 2871 NE Holman Ave., Poulsbo 1240 W. Sims Way Suite, PT	(360) 385-5614 (360) 379-1799 (360) 302-0156 (360) 531-4371
BUILDING SCIENCE CONSULT	TANT	
Sun Path Custom Construction	1914 Clay St., PT,	(360)-710-3758
DESIGN SERVICES Coker Designs LLC Terrapin Architecture	814 Garfield St., PT 727 Taylor St., PT	(360) 821-9581 (360) 379-8090
BUILDING MATERIALS & SPE	CIALTY HARDWOODS	
Carl's Building Supply, Inc. Edensaw Woods, Ltd. Henery Hardware, Inc Hadlock Building Supply	10733 Rhody Dr., Chimacum 211 Seton Rd., PT 218 W. Sims Way, PT 901 Nesses Corner, PH	(360) 385-2111 (360) 385-7878 (360) 385-5900 (360) 385-1771
CERTIFIED AGING IN PLACES		(260) 201 5066
Age At Home, LLC	PO Box 1772, PT	(360) 301-5066
CABINETRY	222 West Butter & Ct. BH	(260) 202 2122
Peninsula Cabinetry & Interiors, Inc. Kimball Wood Works	223 West Patison St., PH PO Box 2107, PT	(360) 302-3122 (360) 379-0258
ELECTRICAL CONTRACTORS		
Cascade Electric & Vac. Cascadia Solar Frederickson Electric Power Trip Energy Corporation	PO Box 369, PH 402 Glen Cove Rd., PT PO Box 2108, PT 83 Denny Ave., PT	(360) 531-0385 (360) 930-6993 (360) 385-1395 (360) 643-3080

ENGINEERING		(2.50) 077 0000
CRH Engineering	237 Taylor St., PT	(360) 855-2333
EXCAVATION/ ROAD WORK/		
Bernt Ericsen Excavating, Inc.	2281 Hasting Ave. West, PT	(360) 385-3602
Cotton Redi-Mix/Shold Excavating Seton Construction, Inc.	121 Pomwell Rd. , PH 4640 S. Discovery Rd., PT	(360) 385-0480 (360) 385-0213
<u> </u>	4040 3. Discovery na., F1	(300) 383-0213
FLOORING Mc Crorie Carpet One	11662 Rhody Dr., PH	(360) 379-9500
Peninsula Floor Coverings, Inc.	2405 Sims Way, PT	(360) 385-0945
HOME INSPECTION		(222,222
RainShadow Home Inspection	237 Taylor St., PT	(360) 301-2035
INSURANCE		
Homer Smith Insurance	804 Water St., PT	(360) 385-3711
LANDSCAPE PRODUCTS & GA	ARDEN CENTER	
Shold Landscaping Products	1615 Sims Way, PT	(360) 385-1041
MARINE CONSTRUCTION SE	RVICES	
PT Shipwrights Co-op	PO Box 1163, PT	(360) 385-6138
MASONRY STOVES & FIREPL	ACES	
Temple Fire, Inc.	PO Box 2085, PT	(360) 379-2877
MORTGAGE & BANKING SERV	VICES	
1st Security Bank	734 Water St., PT	(360) 385-1885
First Federal	1321 Sims Way , PT	(360) 385-1416
Evergreen Home Loans	1136 Water St. Suite 103, PT	(360) 554-0153
PAINTING		
Rogers Paint Group	PO Box 2107, PT	(360) 379-0258
PLUMBING		
Jet Plumbing & Heating	5400 Beaver Valley Rd., Chimacum	(360) 302-6861
PROPANE & HEATING INSTAI		
Jefferson Propane	1473 Chimacum Rd., Chimacum	(360) 732-4006
PROPERTY MANAGEMENT		
Kala Point Village Association	20 Village Dr., PT	(360) 385-2367
ROOFERS		
Hope Systems LLC	105 Louisa St., PT	(360) 385-5653
SANITATION / SEPTIC PLUMB		
Good Man Sanitation	2495 Cape George Rd., PT	(360) 385-7155
TREE SERVICE		
Tippy Top Tree Service	PO Box 1731., PT	(541)-429-0646
WINDOWS & BUILDING SUPP		
Carl's Building Supply, Inc.	10733 Rhody Dr., Chimacum	(360) 385-2111
Groves & Co., Inc	11084 Rhody Dr., PH	(360) 385-6282
UTILITY PROVIDERS	2105	(2.42) 2.2. 5.5.5
Jefferson County PUD	310 Four Corners Rd., PT	(360) 385-5800

4 🔭 2019 Home & Garden The Port Townsend & Jefferson County Leader The Port Townsend & Jefferson County Leader

What to know about building a rain garden in the Pacific Northwest

Lily Haight Ihaight@ptleader.com

The WSU Extension program and Master Gardeners can offer tips on how to build a rain garden.

Often composed of native shrubs, grasses and herbs, rain gardens filter stormwater through their soils and help prevent toxins from entering waterways such as Puget Sound.

When stormwater runs through streets, it can pick up particles of gasoline, heavy metals, fertilizers and animal waste, said Bob Simmons, WSU Extension rain garden facilitator.

Anyone can plant a rain garden. They can be shaped and sized to fit any yard and can be landscaped with a variety of plants to fit the surroundings and to bring more color and texture to gardens.

DETERMINE SPOT

The first step is to determine how drainage flows through potential locations and which area would capture the most runoff, according to the WSU Extension rain garden guide.

To be sure the garden is in a good spot, test the soil's drainage rate by digging a hole 1 foot deep by 1 foot wide, filling it with water and seeing how long it takes to drain completely. Secure a yard stick and divide the total inches by total hours to calculate the soil drainage rate. If the rate is less than 0.25 inch per hour but more than 0.1 inch per hour, the location may be good for the rain garden. If the drainage rate is less than 0.1, it might

Then, determine the size and shape of the rain garden.

DESIGN

The best time to begin preparing soil for the rain garden is in late spring or early summer. Using stakes and rope, lay out the garden's perimeter and excavate the soil. Be sure to create an entryway for



Erica Guttman, a WSU Extension water resources faculty member, plants a rain garden. Leader photo by Lily Haight

stormwater using an extended drain, gutter downspout or landscaped area. Once you have leveled the excavated bottom, use rain garden soil mix or mix compost into the existing soil. Rain garden soil mix is typically a mixture of compost, sand and topsoil.

The sloping sides of the excavated area can be made into berms, which will hold overflow stormwater.

PLANT IN LATE SUMMER

The next step is to choose

"Be sure to choose a variety of plants for year-round texture, interest and color," said Jeretta Wright, a master gardener in Jefferson County.

Tall garden he sitting in water Sedges, rushes dogwood world Fairbank said.

The sloping

Wright suggested choosing a mixture of emergents, different heights of perennials, grasses, ground covers, shrubs and trees.

"Consider the plant requirements — sun, part shade and full shade — and also whether or not deer will be munching on the plants," master gardener Sarah Fairbank said.

If the garden is in a spot that gets little to no shade, the plants need to be able to tolerate flooding in the winter and drought in the summer.

Plants in the center of the rain garden need to tolerate sitting in water in the winter.

Sedges, rushes and red twig dogwood work well for this,

adapted The ladapted in late so according to the solution of the ladapted and the solution of the ladapted to the ladapted

The sloping sides of the rain inform

garden are good for plants that will stabilize occasional saturation, she said, such as snowberry, honeysuckle and spirea.

The outer edge of the garden is a good place to transition to the natural landscape, using ornamental grasses, Oregon grape and trees.

And certain plants, such as barberry, will work in a rain garden and are not eaten by deer.

Choosing native plants is the best option, as they are already adapted to the climate.

The best time to plant is in late summer and early fall, according to the WSU Extension Rain Garden handbook.

For tips and tricks and information about how rain

gardens help prevent runoff, see the WSU Extension website's rain garden page.

And if you don't want to plant your own garden but think there might be a lot of stormwater in an area of your yard, the WSU Extension gardeners might be able to help. A rain garden is not always necessary, even if an area gathers a lot of water. But Simmons said he is willing to do a preliminary home evaluation to see if a rain garden might be needed.

"You have to work upstream and catch the flows closer to where they're starting from," he said. "If people want to put a rain garden in, I'm willing to come out and assess, and see if it would be useful."



6 🟲 2019 Home & Garden The Port Townsend & Jefferson County Leader The Port Townsend & Jefferson County Leader 2019 Home & Garden 🐔

Stewards of history

Owners of Old Consulate Inn maintain Victorian spirit of home

Chris McDaniel cmcdaniel@ptleader.com

Cindy Madsen and Nathan Barnett, co-owners of the Old Consulate Inn, work tirelessly to maintain their historic home.

"Every homeowner, you live with constant maintenance," Barnett said. "This house is 6,300 square feet, which means you have more surfaces that need repair. We have all the normal things, furnaces and heating, and the fact that significant portions of it are coming up on 130 years old. The exterior is 130 years old, so you have the massive prospect of repainting it, which we did two years ago, and we have considerations with how do you deal with heat and electricity."

Because the home is a National Historic Landmark, and due to building codes, any changes to its exterior must be approved by the government before they are implemented, Madsen said.

"We are not allowed to change the exterior," she said. "That is pretty much what it boils down to."

The code does not affect the interior of the building, which the duo bought in June 2011, Barnett said.

"We could put a discotheque in the dining room," he said.

"We could do anything we want to the interior, and a lot of (Victorian) houses have been renovated," Madsen continued. "But this is what seems to be the right thing for this house, to maintain this aesthetic. But the rule for the historic preservation status is that we need to maintain the exterior."

The only change they've made to the exterior was the installation of a trellis.

"That was the last time that we ever did anything involving a permit," Madsen said.

The stringent nature of the codes was evident when the house was repainted. That also led to a hefty price tag, Barnett said

"It was the price of the house," he said.

But the cost was well worth it, Madsen said.



In 1889, Frank Hastings began construction of the home. It was not complete until 1907. Leader photo by Chris McDaniel

"It was an amazing job," she said. "They stripped off all of the old lead paint, took it away in hazmat suits in special bags and got rid of it. They reconditioned the wood. It is beautiful wood under there. I would have really liked to have just put varnish over the top. It is absolutely gorgeous. But because it is a historic building, we are not allowed to change the exterior."

Many residents pay attention to any change to historic buildings, and when a coat of primer was applied to the exterior walls, many people panicked, Madsen said.

"Then they put on gray primer, which caused a huge to-do because people thought that was the paint color and it wasn't," she said. "But we had people stopping at the door."

After the primer dried, five coats of paint were applied, a process that took the entire summer. Then it was halted for

winter and finally was completed the following spring, Madsen said.

"We were willing to do that," she said. "The house needed that. There are things that you do for the house that you might not do for a house that is only 50 years old. With a 130-year-old house, we take really good care of it."

As stewards, there is no shirking such maintenance, no matter the price, Barnett said.

"If you want to see it continue through history, you have to put everything into it," he said. "There is no skimping. There is no place to cut corners. We always refer to this as a stewardship. We are taking care of the house, and it is taking care of us. It is a symbiosis."

HISTORIC PROPERTY

In 1889, Frank Hastings began construction of the home, located at 313 Walker St.

in Port Townsend, according to the inn's website. Construction of the roof was completed just after a record snowfall in 1890.

Then in the early 1890s, the country slid into a recession.

"The shell was put up, and then there was the panic of '93, the recession of 1893, and everything just stopped," Madsen said. "Port Townsend never recovered from that recession, and the house sat here as just a shell for about seven years. You would be standing on the joists and looking up at the underside of the roof. It was just the exterior."

The home was placed in foreclosure and sold to the highest bidder, Madsen said.

"It went up for auction for back taxes and was sold to Mr. Owen Olsen," she said.

Olsen completed the house in 1907. It was the first private home in Port Townsend to have electrical lights, according to

the inn's website.

"As soon as it had floors and stairs and walls, Mrs. Olsen turned it into a boarding house," Madsen said.

"The interior of this house is Edwardian," she said. "It is much simpler than it would have been had it been finished in 1893 when it was started."

The exterior style is High Queen Anne Victorian, Madsen


"The furniture is Victorian, and the house is presented as a Victorian bed and breakfast," she said.

"A lot of the furniture is older than the interior of the house," Barnett said.

That includes chairs and sofas from the 1830s and '40s.

"The owners before us were all antique dealers so, as they would go to auctions, they would find antiques that would fit the house," he said.

See STEWARDS, page 46▼





NTRODUCING OLYMPIC CEDAR HOMES 360:344:2638











Create A Kitchen
That Welcomes You Home.

Phone 360-385-3443 • kitchen-bathstudio.com

G. LITTLE CONSTRUCTION



PROFESSIONALISM & CRAFTSMANSHIP

360.385.1020 | G-LITTLE.COM

8 🟲 2019 Home & Garden The Port Townsend & Jefferson County Leader The Port Townsend & Jefferson County Leader The Port Townsend & Jefferson County Leader 2019 Home & Garden 🔭 9



Using mulch can help protect landscaping. Photos courtesy from Wildflower Landscaping, LLC

Mulch can help suppress weeds, protect root systems

Jess Norton and Christina Tinling Wildflower Landscaping, LLC Contributors

Mulching planter beds or pathways with wood products not only gives an impressive finished look, it conserves water, insulates roots, extends the growing season, contributes to healthy soil flora and suppresses weed growth, keeping the bed looking better and saving time and money.

For mulch to be most effective in weed control, it needs to be made up of pieces of irregular shapes and various sizes so they can bind together to create a layer that both denies sprouting weeds the fresh air they need and insulates the roots of more mature plants to minimize the effects of temperature swings.

Grass clippings, leaves and other types of mulch work well but lack that essential geometry and will decompose much faster. Chunk bark, with its large pieces and rounded edges, is less effective at discouraging weeds because of

10 🕶 2019 Home & Garden

its non-interlocking shape.

It is important not to mulch beds with compost. It feeds the weeds just like it feeds your own plants. Use compost as fertilizer within the drip zone (60 percent of the size of the plant), but avoid spreading it throughout the garden.

Hardwoods like alder and maple look great and work well but can invite invasive mycelia or Phytophthora "water mold" that can spread to fruit trees, madronas and rhododendrons.

The bark of our western red cedar resists decay and lasts longer than hardwood. Its naturally occurring plicatic acid offers a few months of repelling fleas and ticks. Pet owners might consider laying a fresh layer each spring.

Douglas fir also repels insects, although not to the same degree or for as long.

The best bark grade to use is a medium with plenty of fines included, or a fine bark, which is a little more expensive and tends to break down a little faster but looks great in smaller gardens, raised beds and pots.

Whichever type you decide is best for your yard, know that buying in bulk from a local source will save you time, money and energy.

Our favorite product at Wildflower is a blend of several softwoods: primarily hemlock, western red cedar, and fir, which we carry year-round in medium and fine grades. It is available for delivery by the cubic yard from most suppliers around Port Townsend.

Bark further inhibits weeds chemically by providing a layer of inert material, highly devoid of nitrogen, thus creating a harsh environment for a newly germinated seed. Because the wood itself is low in nitrogen, the bacteria and fungi that break it down over time have to pull the nitrogen they need from the surrounding environment and store it in their own bodies.

Over time, the decomposition

See MULCH, page 45▼













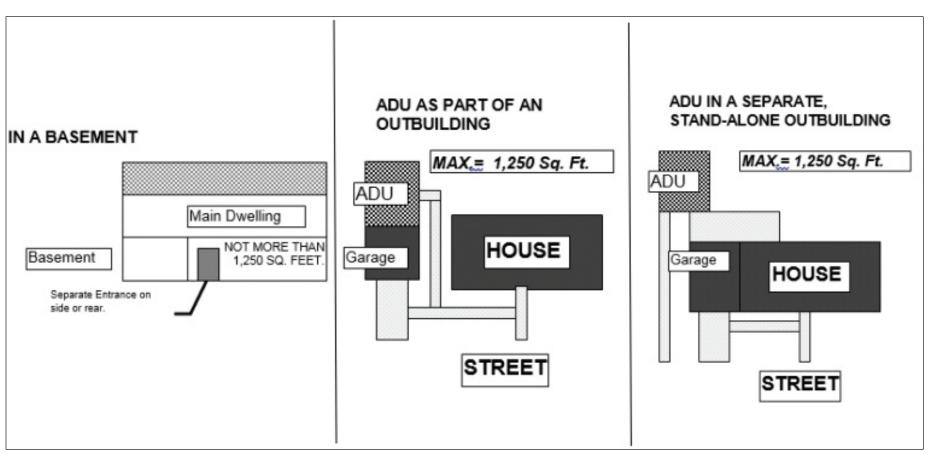


- * Family run.
- ♥ Plants, gravel, bark, soil, compost & manure. Bagged items, pottery, and aarden art.
- We deliver bulk material locally.

secretgardensnurseryinc.com 13570 Airport Cutoff Rd, Port Townsend, WA 360-379-3900

The Port Townsend & Jefferson County Leader The Port Townsend & Jefferson County Leader 2019 Home & Garden 🔊 11

Rules, regulations for accessory dwelling units



In Jefferson County, an ADU can have a maximum size of 1,250 square feet. But in Port Townsend, the maximum size is 800 square feet. Image courtesy of Jefferson County Department of Community Development

Lily Haight lhaight@ptleader.com

Putting a small house next to a larger home on the same lot can increase affordable housing in an area, and it also can provide homeowners with supplemental income.

But before a homeowner begins plans for such a house, called an accessible dwelling unit, it's important to understand the rules and regulations for ADUs where you live.

"I have many clients who raise their family in a big house, and at the end of the day, they don't need the space," Port Townsend architect Kevin Coker said.
"So one of the things I tell them to do is consider the ADU."

Coker, who owns the design and building company Coker Designs, specializes in energy-efficient homes. He said one way to increase the flexibility of a home is to build an ADU, which can be next to or attached to a single-family home. It can be above another structure, such as a garage.

An ADU is used as a complete, independent living facility with a kitchen, bathroom, living space and bedrooms. Not only can it increase home security and provide homeowners with supplemental income, it can be a good alternative for those who don't want to live in an apartment or buy a house.

"The ADU is a great way to be in the city, close to everything you want to get to, but if you're not ready to buy yet, you don't have to buy," Coker said.

On top of that, ADUs can increase the housing supply, and they can be more affordable for young people.

"The ADU is a great way to be in the city, close to everything you want to get to, but if you're not ready to buy yet, you don't have to buy."

Kevin Coker

"The reason housing is less affordable in communities like ours is that the housing supply is so limited," Coker said. "The more we can add additional dwellings, increase the supply, will help keep the rents down."

But adding an ADU to your property requires following rules and regulations.

According to Port Townsend's Development Services Department website, "ADUs can be developed in districts zoned as residential one, two or three, which are low density single-family areas, medium density single-family areas and medium density multifamily areas. The owner of the single-family home must occupy either the primary unit or the ADU and must meet the regulations outlined in the Port Townsend Municipal Code."

The city's code includes rules such as setbacks from property lines and space limits to ADUs.

Coker said the first thing to do is to check with a

Coker said the first thing to do is to check with a designer or city planner to be sure it's even possible.

"One of the initial things is to have someone come in, or go to the city, talk to a professional that can tell you about the rules that need to be observed and understand their specific site and existing house," he said.

Not only that, but the rules in the city are different from the rules in the county. For example, in Port Townsend, an ADU cannot exceed 800 square feet, whereas in the county it cannot exceed 1,250 square feet.

The permitting processes also are different. According to the Jefferson County Department of Community Development website, an owner-occupant must apply for a building permit for an ADU with Jefferson County DCD. In the city, if the ADU is a new structure or an addition, the ADU requirements will be included with the building permit issued for the new structure or addition.

But if the ADU is being established in an existing structure, you may need to apply for a building permit, depending on the improvements required.

The Port Townsend Department of Development Services and Jefferson County Department of Community Development both offer customer assistance meetings to help answer any questions and to help with the permitting process.

MOVING EARTH

OUR SKILLED, CAREFUL WORKERS PROFESSIONALLY EXECUTE:

Sewer Repairs, Driveway Grading,
Rock & Soil Trucking, Landscaping,
Utilities Installation, Drainage,
Asphalt Install, Concrete Sawing, Demolition,
Trucking, Labyrinth Design & Build



movingearthllc.com










"We have pleasure in unreservedly recommending Greg and his enthusiastic crew for earthmoving and landscape work. Our project, somewhat conceptual in nature, was helped along by helpful and cost-effective suggestions and it was a pleasure to work with someone who turned up when they said they would, got on with the work without delay and made the whole project a pleasure rather than a trial. Fair rates, good work ethic and good people. Can't do better that!"

Paul & Andrea Zeusche.





Custom Homes of Distinction



LD Richert Construction
Port Townsend, Washington

www.ldrichertcontractor.com • 360.379.5222

12 🔊 2019 Home & Garden The Port Townsend & Jefferson County Leader The Port Townsend & Jefferson County Leader 2019 Home & Garden 🔊 13



When it comes to constructing a building, there are steps an owner must take - like to ensure the right permits are received - before construction can begin. Courtesy photo

How to get a building permit in Jefferson County

Chris McDaniel cmcdaniel@ptleader.com

Before constructing a new building in Jefferson County, the first step is to get a permit from the Department of Community Development. Each project is different, and many questions may arise

Jodi Ádams, DCD permit and administration manager, recently discussed the most frequently asked questions her department encounters.

TOP 6 OUESTION

- 1. What are your setbacks? It depends on your property and the surrounding roads and properties.
- 2. Are their critical areas on my property? Again, this depends on your property, but you can use our GIS maps to identify your critical areas.
- 3. How many homes can I put on my property? The limit is two.
- 4. Can I run a short-term rental or home business? Usually yes, but you must apply for a permit and comply with the requirements of the permit.
- 5. Do I need a permit for a barn or garage? Not for an agricultural building, but yes for garages and carports.

6. How close can my home be to the shoreline? Typically 150 feet, but this can vary depending on the property and structure.

OTHER QUESTIONS

What is the most important information a person needs when seeking a permit for construction?

"Your best option for permitting would be to schedule a customer assistance meeting with our office to discuss your property and your proposed building," Adams said. "We will let you know all the details regarding your specific property so you can come in to apply with as complete an application as possible, with no surprises. We also recommend talking to Environmental Health about septic and potable water for the property you are building on."

What is the first step in the process?

"The first step would be to complete your application packet and schedule an appointment with our permit technician to submit," Adams said. "If you are proposing a structure with plumbing, you will need to submit a septic application to Environmental Health prior to submitting your building permit."

See PERMIT name 23▼

RESIDENTIAL \$ COMMERCIAL NEW CONSTRUCTION,
REMODELS \$ ADDITIONS
ASSISTING OWNERS \$ BUILDERS
ECO-MINDFUL BUILDERS
COOPERATIVE



CELEBRATING
OVER 30 YEARS
OF BUILDING
SOULFUL HOMES IN
JEFFERSON COUNTY.





- Since 1985 - Cont# BLUEHCC109D8
360.385.4335



For disability access, leave it to the pros

When shopping for homes, look for ones suited for retrofits

Kirk Boxleitner kboxleitner@ptleader.com

If you're a homeowner looking to retrofit your house to accommodate disabled residents, staff members from Jefferson County's Department of Community Development have a simple first step:

Leave it to the profession-

"We always recommend they retain qualified professionals rather than trying to do it themselves," said Patty Charnas, director of the Department of Community Development. "Someone like an architect will know sense for a wheelchair going up slope."

For homebuyers anticipating they might need to accommodate a person with disabilities in the future, Charnas advised looking for signs that future retrofits would require less labor and expense.

"As you're walking through, ask yourself, 'Could the kitchen cabinets be lowered easily?" Charnas said. "How about the countertops?"

To accommodate a wheelchair, Monroe said a bathroom should provide a 60-inch radius. Charnas

"Someone like an architect will know how to retrofit a home to make it navigable for those who are disabled."

Patty Charnas
DIRECTOR
DEPARTMENT OF COMMUNITY DEVELOPMENT

how to retrofit a home to make it navigable for those who are disabled."

Jeff Monroe, certified plans examiner for the DCD, recommended reviewing the International Building Code on Accessibility and Usability for Residential Facilities.

Monroe said that, in order to be compliant with the Americans with Disabilities Act, the maximum rise for any wheelchair ramp must be 30 inches.

"Beyond that, you need landings to allow people going up the ramp to rest and regroup," Monroe said.

Charnas clarified the ADA maximum slope for ramps is 1:12, in terms of what may be allowed, but the operating standard is 1:20, "which would make

advised placing the ADAaccessible bathroom on the same floor as the bedroom — the ground floor, unless the house is built into the side of the hill and has multiple "ground-level"

"If you have someone in a wheelchair who nonetheless likes to go out every morning to get the newspaper, a gravel driveway is going to be tough for them to negotiate," Charnas said. "You can get it paved, but, of course, you'll need to apply for a permit first."

For these and other reasons, Charnas reiterated retaining a professional architect would help homeowners "allay their fears" and meet standards for permitting, whether by the county or the city.



Even if you don't require disability access in your home now, when shopping for a long-term home, it's a good idea to avoid what could be obstacles if you or another person becomes disabled in the future. *Leader file photo*



studioSTL

(360) 640-8814

studio-stl.com

A Port Townsend design firm providing creative solutions for both **Residential** + **Commercial** projects since 2007

Simon Little simon@studio-stl.com

Shelly Little shelly@studio-stl.com

Call For A Free Consultation: 360-379-2877

WA Contractor #TEMPLI*816BM

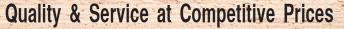
TempleFire

Give your home a heart.

Soapstone heaters for clean combustion & continuous warmth.

Certified Heater Mason Masonry Heater Assoc. of North America

WWW.TempleFire.net



Tile, Carpet, Hardwood, Bamboo Flooring, Financing Available O.A.C.



PENINSULA FLOORS & FURNISHINGS

2405 West Sims Way · Port Townsend · 385-0945



Scotty Mills

smills@pcfcu.org 360.426.1601 ext. 3161 Cell: 360.789.3582 NMLS# 1829237



16 🟲 2019 Home & Garden The Port Townsend & Jefferson County Leader The Port Townsend & Jefferson County Leader 2019 Home & Garden 🔭 17

County real estate market sees declines

Local broker offers tips for buyers, sellers

Kirk Boxleitner kboxleitner@ptleader.com

While Northwest Multiple Listing Service statistics for Washington state show yearover-year improvement in the volume of new listings and total inventory, Jefferson County has seen declines, not only in its active listings but also in its pending and closed sales for single-family residential homes and condominiums.

For Washington state as a whole, the MLS stats show a 45 percent increase in active listings, from January 2018 to January 2019, whereas for Jefferson County, the active listings decreased by 15 percent.

Pending sales year to year

showed much less disparity between the state overall and the county, with the state experiencing a 3 percent decrease in pending sales, while the county saw pending sales decrease by nearly 6 percent.

The MLS numbers show a much wider gulf between the state and the county in closed sales. While both Washington state and Jefferson County saw year-to-year declines, from January 2018 to January 2019, closed sales went down statewide by almost 9 percent, but by 35 percent in Jefferson County.

Statewide, residential and condo homes are looking at 2 1/2 months of inventory, while that number increases to almost 5 months for the county.

Regardless of what the market might be doing, Maryn Sunkel, a real estate agent and former county appraiser, offered some advice for prospective homebuyers and sellers alike, to retain the services of a pro-

> fessional broker. "A good broker will know the real estate market of an area, as well as the process involved in purchasing a home," Sunkel

> While securing a home loan, Sunkel also recommended going through the preapproval process with a lender to determine what prices are feasible within one's budget and lifestyle.

> > "You need to determine what

"You need to determine what you need, what you want, and the difference starting with encouraging them between the two."

> **Maryn Sunkel** REAL ESTATE AGENT

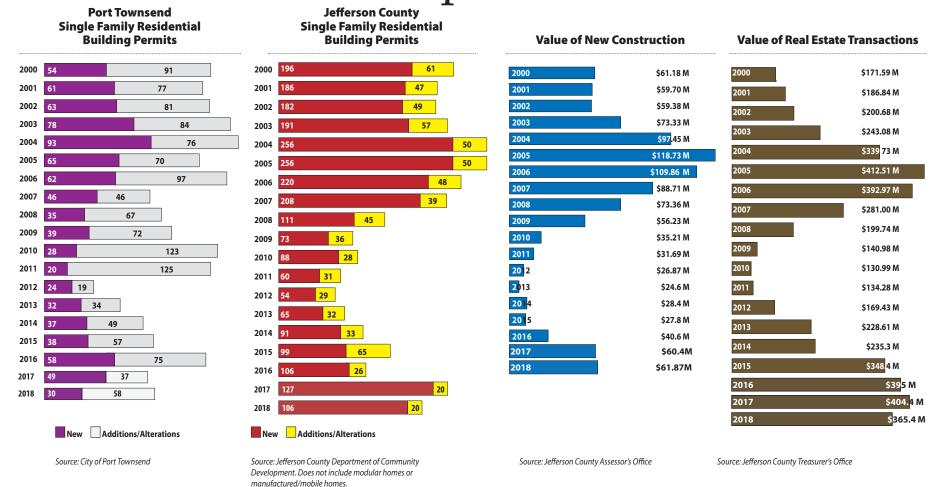
you need, what you want, and the difference between the two," Sunkel said.


When putting your home on the market, Sunkel advised not only cleaning and preparing the home for viewing, but also excluding any personal

items not for sale as part of the purchase of the house.

"You don't want to accidentally sell off any heirlooms in the process," Sunkel said. "You should also repair any areas you know need it to make the home inspection go more smoothly."

Statistical Improvement 2018





Add color to gray days

Winter flowering plants, herbs and grasses can add colors and textures to a garden, even during the gray, rainy days of late winter.

When looking for winter color, choose flowering heathers, different sizes and colors of grasses, and shrubs that aren't just green, such as Sunburst Yew.

Berry plants, such as the snowberry, can add

texture to a garden. Meanwhile, shrubs like red twig dogwood can add a flash of color to an otherwise gray day with its red stems that are bare in the winter.

In pots and containers, plant pansies and primroses, which come in a variety of pinks, purples and yellows, for the ultimate winter pop of color.



Erica carnea is a winter flowering white heather. Its flowers can enliven a garden between winter and spring.



New Zealand flax is a low-maintenance ornamental grass that has no problem surviving heat in the summer. It looks great in pots and containers.

The Port Townsend & Jefferson County Leade **18 ?** 2019 Home & Garder The Port Townsend & Jefferson County Leader 2019 Home & Garden * 19



Ron Reed, Residential Electrician

Active member of the community for over 30 years! Competitive Rates • Flexible Schedule **Free Estimates**

Call today! 360-301-0333

reedreselec@yahoo.com • Lic. #REEDRRE901JA • Bonded & Insured





We program and carry modern automotive keys. Appointments suggested.





Reconstruction of Port Townsend Vineyards' Water Street Wine Bar, 725 Water St., was not able to proceed until proper permitting was in place to ensure all city and state building codes were observed. Leader photo by Chris McDaniel

Following the code

Downtown businesses need to comply with city ordinance

Chris McDaniel cmcdaniel@ptleader.com

Businesses in downtown Port Townsend need to observe established building codes to maintain safety in the 21st Century.

"Every business owner in the city of Port Townsend must comply with all of the adopted building and fire codes in addition to other municipal codes," said Angela Garcia, city building official. "I would like to note that it is very important for business owners, and homeowners, too, that when they obtain an electrical permit through Labor and Industries to inquire if a building permit from the city will be required. The reason for this is to ensure that modifications do not damage structural integrity or fire-rated assemblies and other life safety

components to existing buildings."

The codes are in place to ensure public safety, Garcia said.

"When most people go to a movie, a restaurant, a retail shop or are relaxing at home, they may not give much thought to the building components — life safety systems or structural stability of the building they are in — and they shouldn't have to," she said. "Building codes establish minimum construction requirements for residential and commercial uses that ensures the homes people live in and the buildings people visit and work in are safe, accessible, comfortable and energy efficient."

Any new construction or alteration cannot begin until a permit is issued by the city to ensure all requirements are met, Garcia said.

See CODES, page 26▼







The Green Builder NW

Serving Port Townsend since 2001

High Performance Modern Custom Homes Ecologically Sustainable Design & Construction

Kenji Bruce Glenn 360. 531. 4371

thegreenbuildernw.org thegreenbuildernw@gmail.com



VOTED BEST IN FLOORING FOR BOTH JEFFERSON COUNTY AND CLALLAM

Serving the Peninsula since 1958

McCrorie CARPET ONE & HOME


Always Priced Right. Always Done Right.

VISIT US ONLINE:

Port Angeles 547 N. Oakridge

Sequim 279 West Washington

Port Hadlock 11662 Rhody Drive



Henery **Hardware**

n Way, Bremerton WA 98310 10978 Hwy 14, Suite 107, Kingston WA 98346 218 Sims Way, Port To

SEBO'S - HENERY HARDWARE

FREDERICKS ELECTRIC

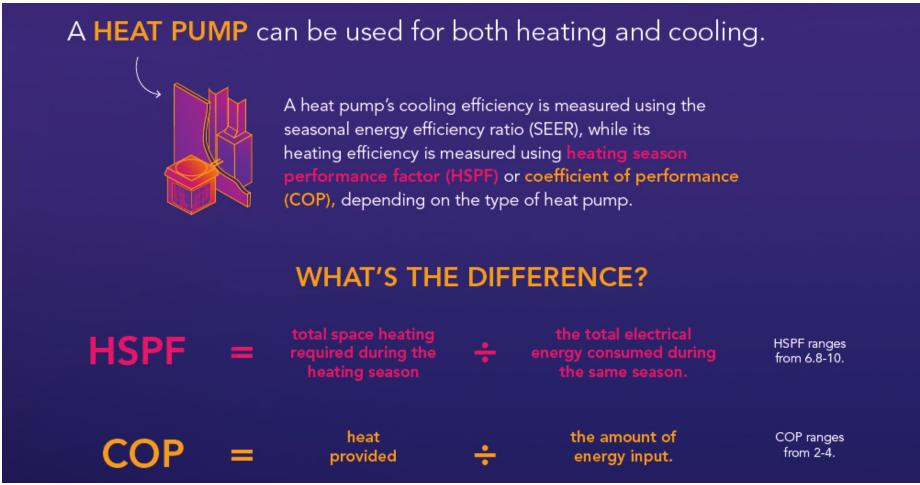


Ask us about ductless heat pumps! 360-385-1395 www.fredelectric.com

Serving Jefferson County Since 1974!

Look out for 'power vampires' stealing your energy

Lack of insulation, water heaters, plugged-in appliances among thieves



The Jefferson County Public Utility District and the U.S. Department of Energy offer host of energy-saving tips, such as advice on water heaters, on their websites. Courtesy graphic from Energy.gov

Kirk Boxleitner kboxleitner@ptleader.com

Victorian architecture and "power vampires" are among the chief foes of those who hope to make their homes more energy efficient in Jefferson County, according to the county's Public Utility District.

"Many people don't realize that 50 percent of their energy costs come from heating their homes," said Bill Graham, resource manager for the PUD. "That makes the integrity of our housing envelope very important. Part of your heating is lost to windows, but a big part of it is lost to insufficient insulation, especially with the old Victorian homes in this area."

Graham said many Victorian homes come with "absolutely nothing" in the way of insulation, barring perhaps "some wadded-up newspapers," but at the same time, he rated the Olympic Peninsula's

newer homes as among the most

energy-efficient in the Pacific

Northwest. "A lot of homes didn't really start becoming energy efficient until the 2000s," Graham said. "While we have a number of buildings from the 1800s, even houses that date back as recently as the 1990s weren't as energy

One place most homeowners already have made more efficient

efficient as they could have been."

"Most of the region has

"A lot of homes didn't really start becoming energy efficient until the 2000s."

> Bill Graham RESOURCE MANAGER JEFFERSON COUNTY PUD

transitioned from incandescent to LED," Graham said. "Up until the early 2000s, the average household was spending 12 percent of its energy bill on lighting. Now, that's down to about 5 percent."

Graham said water heaters also can undermine energy efficiency. He estimated they account for 14 percent of the average household's annual energy budget, but electrical water heaters can push that up to 20 percent during the winter months.

"You need to check the age

of your water heater and ensure it's in tip-top working order," Graham said. "Heat pump water heaters use ambient air rather than electrical coils to heat the water, which is much more efficient."

Regardless of type, Graham recommended placing water heaters in a garage or utility room.

The final culprit of lost energy Graham warned against are socalled "power vampires," which draw energy from outlets even when they're not being used.

"This can be televisions, DVRs, modems and routers," Graham said. "Even if you're not using a microwave, it still has a

While Graham acknowledges it's not feasible to turn off every device when it's not being used, he suggested putting as many devices as possible on power strips so the whole strip can be shut off when not in use.

"Laptops use an enormous

amount of electricity compared to desktop computers, so you should think about unplugging them every once in a while, too,' Graham said. "Especially since it's not good for laptop batteries if they're always plugged in."

Graham also promoted the U.S. Department of Energy website, which echoes his recommendation of heat pump water heaters, and he touts loose-fill fiberglass insulation as the most energy efficient currently avail-

The site also encourages homeowners to go "beyond double-pane windows" by making sure their windows have lowemissivity coatings to allow visible light to pass through while still trapping heat.

The site also explains how triple-pane "low-e" windows fill the spaces between each pane with an argon and krypton gas mixture, in some cases performing even better than insulating walls.

Permit: What you need to know before building

How many steps are there?

"The steps vary widely depending on the proposed project,"
Adams said. "In most cases you will need to speak with Public Works, Environmental Health and Community Development. We all offer walk-in times for the public to speak to us about the proposed project. We can give you as much information as requested based on the project you are proposing to help you come in with a complete application packet."

How long does the entire process take to finish?

"Prior to applying at our office, the applicant needs to have a septic design in place, a well drilled, and potentially a special report if they have critical areas on their property," Adams said. "Once all of those things are in place or applied for and they submit their application packet with our office, it typically takes six to eight weeks to permit issuance. Then the applicant has five years to build their structure, but will need to renew their permit each year up to

offers customer assistance meetings from 9 a.m. to noon Mondays and Tuesdays and from 1:30 to 4:30 p.m. Wednesdays and Thursdays. You can also mail in or email your CAM form, and we will call or email you the answers to your questions," Adams said. "Currently this service is free for 15 minutes, which is usually long enough to answer basic questions. Over 15 minutes is \$100 for an hour, and that fee can be credited to a permit if applied for within a year. We are in the process over the next few months of moving to an almost entirely paid CAM system. This will allow us to better answer the questions of customers, since we have a pretty complicated code at Jefferson County, and most properties have some critical areas on them."

What are the fees involved?

"The land use fees are based on an hourly rate established each year by our department," Adams said. "This year the rate is \$94 per hour. The building fees are established by a table in the International Building

Community Development

navigating the process?



Those seeking to construct a new building need to first get a permit from the Department of Community Development, located at 621 Sheridan St. in Port Townsend. Leader photo by Chris McDaniel

Code and based on the square footage and type of building being constructed.'

Each single-family residence is charged the following fees:

 Building base for inspections. • Building plan review, 85

percent of the building base.

- · Land use review fee. • Environmental health review
- fee for septic requirements. • Environmental health review
- fee for potable water review. • State building fee.
- Scanning fee to scan the file
- after the building is finalized.
- Public works fee for stormwater if commercial, or potentially a road-approach fee.
- Address fee, if the property does not have an address already
- Technology fee, 5 percent of the total permit cost.



greenpod intelligent environments

GreenPod Intelligent Environments is dedicated to Superior Sustainable and Innovative Design. We offer Custom Home Construction and Remodeling.

> We specialize in: Aging in Place • Chemically Sensitive • Energy Efficiency • Small Space Planning.

In the Pipeline: Pods at the Vineyard will be an innovative and sustainable intentional community that is guided by eco-friendly building practices and healthy living.

www.PodsattheVineyard.com A GreenPod Community



www.greenpod.design 360.385.5614

Come Visit Us at 1531 W Sims Way!

Waterhaus Model: 1531 W Sims Way

Port Townsend, WA

Office and Correspondence: 606 Roosevelt St

Port Townsend, WA, 98368 USA

Carl's Building Supply, Inc Coast Mechanical Edensaw Woods, Ltd Good Man Sanitation, Inc. Hadlock Building Supply Kimball Woodworks Olympic Boat Transport

All Weather Roofing

Port Townsend Garden Center Reed Residential Electric, LLC Secret Gardens Shold Excavating Shold Landscaping Short's Family Farm Henery Do It Best Hardware Swift Plumbing and Heating, Inc. Terrapin Architecture PC Thacker & Son Construction

2019 Home & Garden * 23 **22** ? 2019 Home & Garder The Port Townsend & Jefferson County Leader The Port Townsend & Jefferson County Leader



HULBERT CUSTOM CONSTRUCTION LLC

Todd Hulbert
360.379.0258 • Hulbertcc.com
Custom Home Construction, Remodels,
Landscape Features,
Estate & Property Management



ROGERS PAINT GROUP

Ethan Rogers
360.821.9918 • Rogerspaintgroup.com
Eco-friendly waterborne finish for cabinetry,
Onsite air scrubbers for air quality, Commercial,
Residential, Interior, Exterior, Custom Projects,
Restoration, Dry Wall Repairs



KIMBALL WOODWORKS

Dan Klaassen
360.385.4915 • Kimballwoodworks.com
Custom Cabinetry, Interior Finish, Custom
Furniture, Kitchens, Bathrooms, Built-Ins,
CNC Manufacturing

Let's Make Something Together. We Love What We Do!

Through attention to detail and communication with all involved, we make the process enjoyable for you.



Property ownership doesn't ensure well-water rights

Endangered fish, aquifers come first

Kirk Boxleitner

Just because you've bought a parcel of property in Jefferson County, it doesn't guarantee you can use the source of water for your proposed devel-

"If it's possible for you to connect to public water, it makes things a lot less complicated," said Susan Porto, an environmental health specialist with Jefferson County Public Health. "Using an existing well or drilling a new well can have some challenges depending on where you are in the county, both on a regulatory level and on a quality and quantity level."

Porto said that, in order to drill, reconstruct or decommission a well in the county, a wellinspection application must be submitted to Public Health

There are regulations that pertain to anyone proposing to drill a new well, or to use any existing wells that have not received approval under a building permit. They include:

1. Determination of adequate potable water 2. The Water Resource Inventory Area 17 (WRIA 17) In Stream Flow Rule.

3. The Seawater Intrusion Ordinance. Porto recounted how WRIA 17 was intended to protect endangered fish from the impact of low stream flows in their spawning season.

WRIA 17 is made up of three management areas: Coastal, Reserve and Chimacum sub-basin.

"The rule protects fish by limiting how much water the wells can use, depending on how water deprived the particular stream is in the manage-

PLOT, PRINT & COPY

Black & White or Color

625 Tyler Street Uptown 385-1022 M-F 9:00 - 5:00

26 2019 Home & Garder

COPY CENTER

www.printery.com

gh-quality prints

Printery

ment area," Porto said. "In the most critically water-deprived area of the county, the Chimacum kboxleitner@ptleader.com sub-basin, the use of water is limited to indoor domestic use only."

That means any stock watering or irrigation in that area that does not have a "vested use" after December 31, 2009, must be from rainwater

Porto said that, while prior vested farms retained their exempt well or water rights use, houses built after 2009 could be allowed to use well water for the interior of those homes but not for irrigation or stock watering.

As for the Saltwater Intrusion Ordinance, Porto explained how it impacts parcels a quartermile from the shoreline, as well as Marrowstone

"Marrowstone Island properties are particularly impacted by this rule, because the island has a sole-source aquifer that is already saltwaterintruded," Porto said. "Public water was extended to the island because of this."

As a result, Porto warned those looking to purchase land on Marrowstone Island that, even if the property they purchase already comes with wells, they may still be required to decommission those wells, depending on prior use and approv-

"In any case, they are not allowed to use those wells for irrigation if they are connected to the public water supply," Porto said. "The goal is to try and prevent the already saltwater-intruded aquifer from being degraded any further."

Porto cited a Feb. 27, 2018 letter from Michael Gallagher, section manager of southwest regional office water resources for the state Department of Ecology, which stipulated that Ecology would not approve "any well siting variances on Marrowstone Island, whether for domestic supply or



A well driller works on the end cap of a well. Photo courtesy of Department of

other purposes."

Jefferson County Environmental Health Department is available for general public questions from 9 to 10:30 a.m. Mondays through Fridays, and otherwise by appointment.


Codes: Enforced by city and fire

"The purpose of a building permit is to examine plans and perform inspections to make sure that the buildings and systems that serve the buildings are in compliance with the adopted building codes," she said.

The city enforces the building and fire codes that are adopted by Washington state about every three years,

"Our current adopted code cycle is 2015," she said. "The 2018 codes are proposed to be adopted by Washington state in July 2020.'

For more information on which building and fire codes have been adopted, visit https://cityofpt.us/development-services/page/building-codes



A Whale of a Deal

Leader Newspaper Subscriptions: 6 months (print & web) in county: \$33, out of county: \$48

360-385-2900



Heating • Air Conditioning

Serving Port Townsend & surrounding areas since 1971

Design, Repairs & Maintenance Heat Pumps, Oil, Electric, Propane

Furnaces & Boilers

We Service All Brands

Factory trained, EPA- and State-Certified **HVACR** Electricians

LICENSED & BONDED

Ben's Heating Service, Inc.

163 Otto Street • Port Townsend 360-385-3600

David J. Klemann

Contractor's Number BENSHI033BS



Home Lending for the Olympic Peninsula

1st Security Bank is committed to giving you the best service and lending programs in the industry.

Whether you plan to buy, build, renovate or refinance, contact me to learn more about 1st Security Bank Home Lending. You'll be happy you did.



Terence Fleischer

Residential Loan Officer NMLS # 1007815 360-774-3699 terence.fleischer@fsbwa.com



1ST SECURITY BANK OLYMPIC PENINSULA | Home Lending



Schedule your free, in-home consultation today!

Servicing Port Townsend, Sequim, and Port Angeles areas

Visit our showroom @ 489 W Washington Street in Sequim

✓ Reroofing

✓ Roofing for New Construction

COVERED

 ✓ Composition, Metal, Single Ply, Cedar Shakes & Shingles

CALL HOPE ROOFING FOR A FREE ESTIMATE

360.385.5653 hoperoofing.com

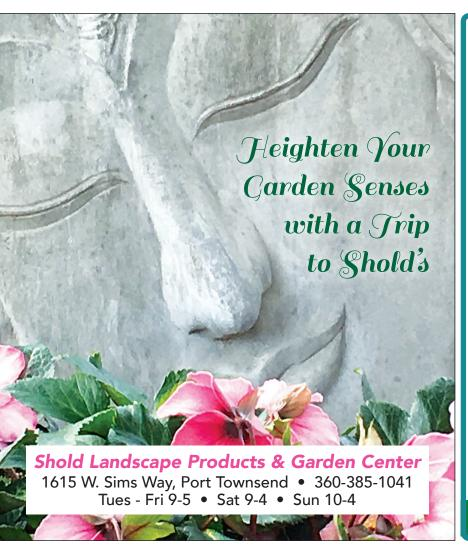


HOPE **ROOFING**

Licensed, Bonded, Drug Free Company. Lic# CCHOPERR*822BB

2019 Home & Garden 🔊 **27** he Port Townsend & Jefferson County Leader The Port Townsend & Jefferson County Leader

27-42 building codes





360-643-3080 - powertripenergy.com



When living at home is no longer an option, our Caring Place provides:

- 24-hour staffing
- Secure Community Designed for Freedom and Movement
- Appealing and Nutritious Meals
- Engaging Daily Activites

• Respite and Daycare Services

Call now to schedule a personalized tour!

San Juan Villa

112 Castellano Way
Port Townsend, WA 98368

360.344.3114

Memory Care Community







You could be landscaping with edible and native plants!

- Design and Installation
- ·Training and Education
- ·Fencing
- ·Free Consultation



Follow Us on Instagram 👩

info@savorylandscaping.com 360-302-1732

"Licensed, Bonded, and Insured #SAVORL*822"

Jet Plumbing & Heating

Plumbing Since 1979-



Plumbing
Heating
New Construction
Commercial Jobs
Remodels

Water Heaters, Toilets, Faucet Repair, Shower Valve & Tub Repair, Dishwashers, Garbage Disposals, Flush Vavle Repairs, Water Filtration, Cast Iron Specialist

"Nothing Takes The Place Of Quality"

(360) 302-6861 • jetplumb1@gmail.com Bonded & Insured JETPLPH821DT • Business Licenses in:

Poulsbo, Port Townsend, Bainbridge Island, Sequim PLO1 Licensed Plumber since Jan. '96 • 25 years in WA State

MILLER & ASHMORE



Why List With Miller & Ashmore Real Estate?

- LOCAL: As the #1 local, independent Real Estate Firm, our Firm and our agents are true locals. We know Olympic Peninsula real estate!
- BUYERS: Our Firm received over 1,000 buyer inquiries during 2018 alone!
- TOP WEB RESULTS: Properties listed with us show up on the most searched national real estate websites. Plus, as Zillow Premier Agents, our listings appear at the top of the list on Zillow & Trulia, far and away the most visited search sites for real estate in the nation.
- MORE: We provide over 50 years of combined local real estate experience, a vast network of contacts and connections, plus the best service around!

Contact us Today at:

Miller & Ashmore Real Estate

360.385.7348 • info@millerashmore.com

www.millerashmore.com • 842 Washington St. #104. Port Townsend WA

42 🔊 2019 Home & Garden The Port Townsend & Jefferson County Leader 2019 Home & Garden 3019 Home & Garden 3





- HARDWOOD TILE CARPET
- LAMINATE VINYL LIGHTING
- BLINDS COUNTERTOPS •

Seguim PH. 360-683-4343 Fx. 360-683-1112

> 141 N. 7th Avenue Sequim, WA 98382

Port Townsend Ph. 360-385-2100 Fx. 360-385-7400

1915 E. Sims Way Port Townsend, WA 98368

Bring this coupon in and receive **10% off** materials!

Expires: **December 31st, 2019**. Valid on materials only Can not be combined with other offers or sale items Coupon must be presented at time of purchase

Window Shades by Mozelle



Meet Mozelle Maness

Your personal in-home decorator serving the Olympic Peninsula for shades, blinds, drapes and shutters. Locally and family owned.

As an independent designer since 2002. I have the experience and resources to save you time and money on decorative window coverings. Working with one client at a time allows *me to provide the best products* and services.

From castles to cottages, let Mozelle show you samples of the latest styles and colors perfect for

Call for your appointment appo

www.WindowShadesByMozelle.com • mozellem@gmail.com

SUBSCRIBE TODAY!

Please mail this form and payment to:

The Leader 226 Adams Street Port Townsend, WA 98368



360-385-2900 • www.ptleader.com

☐ 1 year only \$52 in-county (\$66 out-of-county)
□2 year only \$100 in-county (\$128 out-of-county)
☐ YES, Please save me \$10 and gift a 1 year subscription to a friend!
Send to
Name
Address
Telephone
Email
VISA□ MC□ DSCVR□ AMEX□ Security codeExpiration date
CC Card #

Mulch: Preparing landscapes

▼Continued from page 10

▼Continued from page 4

versus a shingle?"

HOUSING PANEL

ference between a metal roof

Belinda Graham, who

of wood exhausts the supply of available nitrogen, a key nutrient for plant health, along the surface of the soil. Nitrogen absorption from the breakdown of wood products is limited to the soil in contact with the wood where weed seeds are germinating, and will not steal it from established plants whose roots reach far deeper into the soil.

After three to four years, the cycle reverses, and nitrogen is released as the bacteria and fungi that were enjoying their woody feast die off and return that nutrient to the soil.

That decomposed wood then provides medium for soil flora and, as we know, a high diversity of

microbiology is your first and best defense against systemic issues: parasites, mold, rot, and nearly all other disease and fungi.

That's when it's time to put a new layer down, making those nutrients available to plants with mature root systems, and establishing a new layer of protection over top.

Bark also conserves water in the garden by breaking the wicking cycle. It allows moisture to penetrate through to the soil, but as the sunlight reflects off the bark, the bark shades the water below and does not wick the moisture back up from the ground, allowing it to stay in the ground where it can be absorbed by your plants.

John LScott

PORT TOWNSEND 360-385-4115



DESIGN + CONSTRUCTION

New Construction | Remodeling | Custom Woodwork

MICHAEL COXEN | OWNER

Wearing a Toolbelt Since 1976

360.379.1585 360.531.1998

COXENDC005QN

Experience Counts – Call Us!

time to let people know, 'Hey, works on special projects for Graham said. "We will be the city of Port Townsend, will looking at where we are going here's where we are, and here's moderate the "Housing on with this." the Horizon" panel at 3 p.m.

Show: Event set for March 2

Included will be representa-

tives from the city, county and

affordable housing groups as

well as the building industry. "Back in 2017, county com-

missioners declared a housing

emergency in the county,"

Graham said within the city,

where we want to be based on the horizon.'

"there are some projects that

"I can see things are starting

are starting to percolate.

to happen," she said. "The

to do things to make that

happen. It might be a good

county and the city are trying

Are you losing money?



Missing insulation in wall cavity



With our state of the art infrared cameras we are able to detect missing, or compromised insulation, cold air infiltration and leaky or inefficient ducting. Homeowners can save up to 35% on their monthly energy costs. An energy efficiency evaluation is an investment that will pay for itself in no time.

HOME INSPECTIONS • PEST INSPECTIONS ENERGY EFFICIENCY EVALUATIONS



PacificInspectionServices.com

5/8" Pressure Treated Floor System Treated Notched Runners 2x6 Treated Floors Joists √ 5/8" T1-11 Pressure Treated Siding 2x4 Reinforced Entry Door Galvanized Ring Shank Nails that hold like screw Free Delivery & Set Up within 50 miles of local dealer

The Port Townsend & Jefferson County Leade 2019 Home & Garden 🔭 **45** 2019 Home & Garden * 44 The Port Townsend & Jefferson County Leader

Stewards: Preserving historical local archetecture

▼Continued from page 8

"So, when we got here, all the big huge gorgeous Victorian antiques were already here. There is some that we brought in."

BED AND BREAKFAST

The property has been operated as a bed-and-breakfast for more than 40 years, Madsen said.

"We had talked about doing a bed-and-breakfast on and off, and it just seemed, especially in Port Townsend, that a Victorian was the right way to go," she said. "We looked at others that were more contemporary, and we just really liked this one. We walked in the door, and it felt good. Right off the bat, it had personality. We enjoy it. We enjoy wearing semi-period clothing. It is fun when we open the door and people smile. That is what we are here for, to make people smile.

The house is the centerpiece of their lives, Barnett and Madsen said. "We came here because we love this. It is not an accident. We love history, and we like doing things well. We are not starry-eyed about it. We have no desire to actually live with cholera."

Nathan Barnett

CO-OWNER OLD CONSULATE INN

"We came here because we love this," Barnett said. "It is not an accident. We love history, and we like doing things well. We are not starry-eyed about it. We have no desire to actually live with cholera."

The two have decided to maintain historical accuracy where feasible, they said.

"There are places where historical accuracy is just a terrible idea," Barnett said. "They put in wall-to-wall carpeting upstairs. We are gradually taking away

wall-to-wall carpeting in places where we think it is appropriate."

In other interior areas, the two do their best to maintain historical accuracy. "Somebody broke one of the

curved windows in the turret," Barnett said. "We went out and found the one place in western Washington that still can produce curved glass windows. We took window frames (from out of the wall) and took them to a real glazier and had them

produce glass with the same curve and the right cut. That took two or three weeks. And then we drove back and picked (them) up. And, that was all while we were still trying to operate a business."

But modern safety and convenience is welcome, Barnett said.

"The heavy lifting has been done," he said. "We have fire-suppression systems, modern plumbing. The families who lived here, and there were multiple families that lived here in Port Townsend that are still around, they had internal plumbing. They had a real life. This was not a return to the Victorian era ever. A lot people have done a lot of work over the years."

Yet the upkeep never ends, Madsen said.

"There are always things that are happening," she said. "We have to maintain all the drains, frequently. I avoided counting light bulbs in this house for the first seven years because of

all the chandeliers. Then last year we got the last of them switched over to LED. At that point I actually did an inventory, and we have 198 light bulbs on this property. They are all LED except for one or two at this point. I am waiting for them to die."

The upkeep on the building means Barnett and Madsen break even financially, they said.

"Cindy has not paid herself yet," Barnett said. "As far as life, it covers it. It pays for itself, the mortgage, the electricity, the water. Cindy is working full time every day, and it covers the house. Also the eggs we might want to eat."

"I don't think you can get rich off of these houses," Madsen said. "I think that when you make money on them is when you sell them."

But raking in riches is not the point, they said.

"We are able to do a lot of things for the community because the house is a great resource," Barnett said.

Sustainable Garden Design



360.379.5419

jeanmariemorelli.com

TERRAPIN ARCHITECTURE®

Richard Berg, Architect
Amy I. Dahlberg & Tamara Halligan, Associates



727 Taylor Street, Port Townsend WA 98368

(360) 379-8090 www.terrapinarchitecture.com





The Port Townsend & Jefferson County Leader The Port Townsend & Jefferson County Leader 2019 Home & Garden 🔊 47





Get your FREE PLANT at the Home Show March 2nd

Save the Date!

March 9th

Garden Grand Opening



LOCAL VETERAN & FAMILY OWNED BUSINESS

901 Ness' Corner Road, Port Hadlock WA, 98339
 360-385-1771

The Port Townsend & Jefferson County Leader 2019 Home & Garden 🔊 48